CS118-M subwoofer





Applications

Performing Arts Centers Houses of Worship Arenas/Auditoriums Night Clubs Cruise Ship Venues A/V Systems Support

Features

Max Output 133 dB SPL 10° Trapezoidal Arrayable Cabinet LF Device: (1) 18 in (457.2mm) Integral Bimodal Rigging Black Epoxy Mastic Finish (2) EP-4 Connectors

General Description

The CS118-M is the mobile low frequency subwoofer extension of the Clair Brothers C Series line array systems designed for mobile applications. This arrayable subwoofer is specifically designed to complement the C8-M and C12-M mobile line array systems.

The 18in. direct radiating transducer has a weatherresilient cone that produces exceptional linear excursion, and maximum peak to peak excursion of 70mm (2.75 in). The result is a high power handling, high performance subwoofer that delivers tightly controlled low-frequency response.

The CS118-M has a three-point integral bimodel rigging system for various configurations. The cabinet may be flown above the C8-M line array, providing an aesthetically pleasing alternative to ground stacked subs beneath the array. The CS118-M may also be flown alongside the C12-M array as a bass array.

For applications where flown rigging is not possible, the CS118-M can serve as a ground stacking base for the C8-M line array speakers.

As with all Clair Brothers speaker products, the CS118-M is constructed with the finest Baltic birch plywood and finished with a rugged exterior black epoxy mastic finish to withstand the most demanding conditions.

Options & Accessories

CS118-M - Mobile Model

CS118-i - Installation Model

Ground Stack Rigging | Soft Cover | Transport Dolly

Custom Rigging

Custom Colors Available

Companion Line Array Systems

C8-M – Mobile Model | CS118 rigs above C12-M – Mobile Model | CS118 alongside

CS118-M subwoofer

Audio Specifications

Loudspeaker Type Arrayable Subwoofer

Frequency Response Single Cabinet 34Hz-180Hz (+/- 2dB) | (-10dB Point) 30Hz

Recommended Power Amplifier CB-PLM12K44 or CB-D80:4L

Compatible Array Products C8-M (sub rigs above), C12-M (sub alongside)

Prediction Software Clair GLL/AFMG Ease Focus™ Array

Processing, Configuration & System Optimization Software Lake Controller® with Clair DSP, WiFi System Control

Sensitivity (1 Watt @ 1 Meter) 97 dB SPL

Maximum Output¹ Peak 133 dB SPL

Driver LF (1) 18 in. (457.2mm)

Nominal Impedance LF 8 0hms
Power Handling Nominal 2000W
Peak 4000W

Input Connection Standard (2) EP-4 Connectors (1 Male, 1 Female)

Mechanical Specifications

Enclosure Shell 18mm Baltic Birch

Finish Black Epoxy Mastic

Grille Perforated Steel with Tension Mechanism,

Foam Backed

Dimensions Front Height 20.24 in. (514.0mm)

Rear Height 15.49 in. (393.4mm)
Width 28.87 in. (733.2mm)
Depth 30.39 in. (771.9mm)
141 lbs (63.9kg)

Weight 141 lbs. (63.9kg)
Shipping Weight 159 lbs. (72.1kg)

1) Measured @ 1 meter in free space with 12dB crest factor pink noise, unweighted.

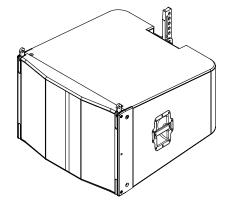
Note: All wattage figures are calculated using the rated nominal impedance.

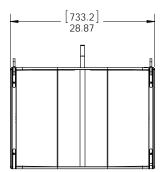
Clair Brothers products are designed to perform optimally by utilizing factory recommended proprietary DSP settings.

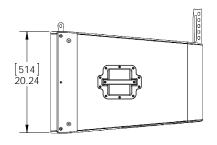
Architect and Engineer Specifications

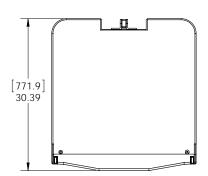
The loudspeaker shall be a mobile subwoofer system containing (1) 18" driver in a vented enclosure. Power handling capacity shall be 2000 watts RMS nominal and 4000 watts RMS peak. The low frequency driver shall be 18" diameter capable of handling 2000 watts of pink noise with a 6 dB crest factor for 8 hours (as per EIA RS-426-A standard). The pass-band frequency range shall be at minimum, 34–180Hz with -10dB at 30Hz. The 18" transducer shall have a 5.3" (135mm) diameter dual-layer aluminum ribbon voice coil with a low-noise, forced ventilation magnet structure. The motor assembly shall have high thermal capacity and low thermal power compression characteristics. The enclosure shall be constructed of 18mm, 13-ply Baltic birch and be covered with a black epoxy mastic finish. The cabinet bracing shall be that of a gusset design providing uniform panel rigidity. The rigging system shall consist of C8/C12 compatible integrated rigging with provisions for both hanging and ground stacked applications. Dimensions shall be 20.24" high, 28.87" wide, and 30.39" deep. The system weight shall be 141 lbs (63.9kg). The loudspeaker system shall be the Clair Brothers CS118-M speaker.











CS118-M Pin Configuration	
EP-4 PINS	USE
1 & 3	Low 1 (-)
2 & 4	Low 1 (+)

Due to constant research, development and improvements all specifications are subject to change without notice

CBAS20180322

