

CB-PLM20K44 Amplifier



Features and Benefits

- 4 x 5000 W nominal output power for a total
 Digitally implemented, zero-overshoot of 20000 W
- Any channel is capable of delivering up to 5900 W power output, from total available power
- 2U chassis weighing only 17 kg
- Four 'Lake Class' analog inputs with Iso-Float[™] ground isolation
- Two AES3 on XLR digital inputs (4 audio channels)
- Eight dual-redundant Dante network audio inputs and outputs
- Compatible with PLM, Lake, LM Series and D Series
- Copper-finned Intercooler with transversemounted output devices
- Rugged road tested construction
- Unique universal, Regulated Switch-Mode Power Supply (R.SMPS™) maintains stability despite mains voltage fluctuations
- Best-in-class Power Factor Correction (PFC) helps maintain full output during extended power bursts
- Current Draw Modelling (CDM[™]) reduces mains peak draw
- Breaker Emulation Limiter (BEL™) Tailors CB-PLM+ Series to the available mains distribution
- Under-Voltage Limiting (UVL) enables continued operation with mains voltage sags as low as 65 V
- Power Average Limiter (PAL) with softwarecontrolled Breaker Emulation Limiter (BEL) prevents mains fuse tripping
- Amplifier Design: Class TD® output stage
- Digitally controlled and recallable 'amplifier gain' adjustable in 0.1 dB steps
- Digital output attenuation in 0.25 dB steps from -inf to 0 dB

- Inter-Sample Voltage Peak Limiting (ISVPL) adjustable in 0.1 V steps from 17.8 to 194 V
- LoadSmart load verification
- Extensive loudspeaker preset database (LoadLibrary[™])
- LoadPilot[™], Dual Pilot tone Generating and Monitoring
- CAFÉ Integration
- Dante low-latency digital network included as standard
- Full support for Dante Controller
- Lake's exclusive classic/linear-phase/ FIR speaker processing platform with four throughputs
- Group control with Raised Cosine[™] MESA E0[™] asymmetric filters
- LimiterMax[™] peak and RMS limiters
- Comprehensive clocking management system with low latency sample rate conversion
- Multiple and redundant inputs with programmable fallover
- Primary and secondary network connections
- High-resolution daylight viewable front-panel LCD display
- Moisture resistant silicone touchpad for front-panel display mode selection and menu navigation

CB-PLM+ Powered Loudspeaker Management System

The CB-PLM+ range sets the benchmark for Powered Loudspeaker Management Systems. CB-PLM+ combines four channels of amplification with unrivalled signal processing and audio management, allowing complete integration in the devices and offering many unique functions not found in other amplifier and DSP "combined" platforms.

CB-PLM+ has been designed with total integration at the core of the system, allowing complete control and monitoring of the whole platform ecosystem - including networking, audio I/O, signal processing, amplifiers, power supply and connected mains supply - delivering unique operational benefits and system control for the user via Lake Controller, CAFÉ and Third Party Protocol integration.

Building on the TEC Award winning PLM 20000Q, CB-PLM+ offers 4 x 5000 Watts output power (CB-PLM 20K44), twice the processing power and throughput, and a whole host of additional features and improvements designed to offer real world benefits. CB-PLM+ makes anv production life cycle easier to specify, smoother to run, more efficient to control and monitor - at the system design stage, during the show, and right through to final load out. Proven at all levels of concert touring, the CB-PLM+ series incorporates road tested and environmentally conscious technologies.

The CB-PLM 20K44 offers a touring technology first: Rational Power Management (RPM™), a new proprietary Lab.gruppen innovation that rationalises power allocation between channels to optimise performance and potentially minimise amplifier inventory.

As with previous generations of PLM, the new CB-PLM+ models benefit from the proven package of onboard Lake Processing and Dante[™] digital audio networking, plus redundant audio inputs as well as onboard load monitoring to fulfill the requirements of mission-critical live sound applications, where the show must go on, no matter what,

Call or e-mail Clair Brothers for more info on available options. (717-665-4000) e-mail: sales@clairbrothers.com

CB-PLM20K44 Amplifier



Specifications

Specifications	
General	
Processing / Network	Lake / Dante
Numbers of amplifier channels	4
Total burst power all channels (share among channels with RPM)	20000 W
Max. Output Power (all ch.'s driven) 1)	4400.144
2 ohms	4400 W
2.67 ohms	5000 W
4 ohms	4400 W
8 ohms	2300 W
16 ohms	1150 W
Hi-Z 70 V	3300 W
Hi-Z 100 V	4700 W
Max Output Power Single Channel 1) 2 ohms	4400 W
2.67 ohms	5900 W
4 ohms	4600 W
8 ohms	2300 W
16 ohms	1150 W
Hi-Z 70 V	3300 W
Hi-Z 100 V	4700 W
Amplifier Output Modules (all models, all channels)	
Peak output voltage	194 V
Max output current	67 A
	Any channel has potiential to deliver the
Rational Power Management (RPM)	max single channel output power
Default voltage limitation (can be lifted wth RPM configuration)	194 V
Protection features	Current Average Limiter (CAL), Very High Frequency Protection (VHF), Direct Current Protection (DC), Short Circuit Protection, Current-Clip Limiter, Voltage Clip Limiter, Temperature protection
Andia Daufannana (Annikian alafannanish dinisal innus)	
Audio Performance (Amplifier platform with digital input) THD + N 20 Hz - 20 kHz for 1 W	< 0.05 %
	< 0.05 %
THD + N at 1 kHz and 1dB below clipping	> 114 dB
Dynamic range Channel separation (Crosstalk) at 1 kHz	> 70 dB
Frequency response (1 W into 8 ohm, 20 Hz - 20 kHz)	+/- 0.05 dB
Internal sample rate / Data path	96 kHz / 32 bit float point
Product propagation delay AES 96 kHz / analog input	1.61 / 1.68 ms
Laba Desaration	
Lake Processing	
Loudspeaker processing	Up to 4 modules of Classic/linear-phase/ FIR crossover, EQ, delay, LimiterMax [™] - peak and RMS limiters
System tuning	Group control with Raised Cosine™ MES/ EG [™] asymmetric filters
Input redundancy / Matrix	Automatic 4 level input redundancy / 4 input mixers
System integration	Comprehensive 3rd party protocol over UDP Ethernet
Measurement & Analysis	
Pilot tone generation and analysis	Yes
Load impedance analysis Real Time Analyzer (RTA), 3rd party integration	Yes Yes
, , .	100
Dante Audio Network	
Dante I/O	8 x 8
Network topology / redundancy	Flexible topology / Supports daisy-chained
1 07 7	and Dual redundant networks
Sample rates / transport Network latency	48, 96 kHz / Uni + Multicast 0.25, 0.5, 1.0, 2.0, 5.0 ms
	· · · ·
Local memory locations for the settings of the	100
product	
AES Inputs	
•	4 AFS inputs
	•
Supported sample rates / resolution	to 24 bits
Sample rate conversion THD + N 20 Hz - 20 kHz unweighted	0.00003 %
Device Presets Local memory locations for the settings of the product AES Inputs Inputs Supported sample rates / resolution	4 AES inputs 44.1, 48, 88.2, 96, 176.4, 192 kHz / up
unweighted	0.00003 %

Analog Inputs	4 high quality inputs with Iso-Float™
Inputs	ground isolation
Maximum input / digital reference	+ 26 dBu / + 21 dBu
Sampling rate / resolution Input impedance balanced / unbalanced	96 kHz / 24 bit 20 k / 10 k ohm
THD + N (typical at 1 kHz unweighted)	0.00022 %
THD + N (typical at 20 Hz and 20 kHz unweighted)	0.00033 %
Limiters	
Adjustable Inter-Sample Voltage Peak Limiter (ISVPL)	17.8 - 194 V, step size 0.1 V
Current Peak Limiter < 300 ms	67 A peak
Current Average Limiter (CAL) > 300 ms	33 Arm
LimiterMax (rms and peak limiters) MaxRMS (rms voltage limiter)	Yes
MaxPeak (peak voltage limiter)	Yes
0-1	
Gain Amplifier gain	22 - 44 dB, step size 0.1 dB
Digital attenuator	- Inf to 0 dB, step size 0.25 dB
Rear-panel interface Analog input	4 x 3 pin XLR, electronically balanced
Allalog input	2 x 3 pin XLR
Output Connectors	Neutrik speakON (1 x NLT8, 2 x NLT4) o
Auto 100/1000, Auto Uplink	4 binding posts (pairs) 2 x RJ45 etherCON
	Via Ethernet for Lake Controller software
Control and monitoring interface	or DLM (the 3rd party protocol)
Detachable mains cord	Neutrik powerCON 32 A Three fans front-to-rear airflow,
Cooling	temperature controlled speed
Front-panel interface	
Display	2.5 inch, Black / white, daylight readable LC
Fault / Warning / Limit / Clip indicators	RGB LED's and detailed fault description
Mute and soft function buttons	on display 8 provided
Standby Power button	On / Standby
Mute Enable button	Enables muting of outputs and inputs vi soft-button keypad
Meter button	Toggles through meter views Provides a menu driven interface for full
Menu button	function front panel control
Rotary Encoder Exit button	Yes Provides a "back" function
Mains power	
Nominal voltage	100 - 240 V AC 45- 66 Hz
Operating voltage	70 - 265 V AC NEMA L5-30 "Twist lock" 125 V / 30 A.
Mains wall plug	and CEE 7/7 "Schuko" 230 V / 16 A
Power supply features	
Soft start / Inrush power	Yes
Power Factor Correction (PFC)	>0.98 for mains power >400 W
Regulated switch mode power supply	Yes Configurable current threshold and
Breaker Emulation Limiter (BEL)	breaker profile
BEL max current threshold	32 A
Power Average Limiter (PAL)	Yes Yes
Inder Voltage Limiter (LIVI)	
	Voc
Mains under voltage and overvoltage protection and	Yes
Mains under voltage and overvoltage protection and mains glitch tolerance	Yes
Mains under voltage and overvoltage protection and mains glitch tolerance Dimensions	W: 483 mm (19"), H: 88 mm (2 U),
Mains under voltage and overvoltage protection and mains glitch tolerance Dimensions Rack rail to rear panel	
Dimensions Rack rail to rear panel Overall depth including handles and rear support	W: 483 mm (19"), H: 88 mm (2 U), D: 424 mm (16.7") D: 498 mm (19.6")
Mains under voltage and overvoltage protection and mains glitch tolerance Dimensions Rack rail to rear panel Overall depth including handles and rear support Weight	W: 483 mm (19"), H: 88 mm (2 U), D: 424 mm (16.7") D: 498 mm (19.6") 17 kg (37 lbs) Black painted steel chassis with black
Mains under voltage and overvoltage protection and mains glitch tolerance Dimensions Rack rail to rear panel Overall depth including handles and rear support	W: 483 mm (19″), H: 88 mm (2 U), D: 424 mm (16.7″) D: 498 mm (19.6″) 17 kg (37 lbs)
Mains under voltage and overvoltage protection and mains glitch tolerance Dimensions Rack rail to rear panel Overall depth including handles and rear support Weight	W: 483 mm (19"), H: 88 mm (2 U), D: 424 mm (16.7") D: 498 mm (19.6") 17 kg (37 lbs) Black painted steel chassis with black painted steel / aluminium

Note 1): Lab.gruppen burst power (1 kHz, 25 ms burst power @ 150 BPM, 12 dB Crest factor)

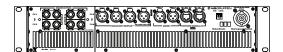
Intercooler, Class TD and Lake are national and/or international registered trademarks of Lab.gruppen AB. PLM, Powered Loudspeaker Management, R.SMPS, LoadLibrary, LoadSmart, SpeakerSafe, BEL, UVL and ISVPL are trademarks of Lab.gruppen AB. Dolby and the double-D symbol are registered trademarks of Dolby Laboratories. Contour, Mesa Quad EQ, Mesa Parametric EQ, Raised Cosine Equalization, LimiterMax and Iso-Float are trademarks of Dolby Laboratories. Audinate Pty Ltd. Dante and Zen are trademarks of Audinate Pty Ltd. All other trademarks remain the property of their respective owners.



CB-PLM20K44 Amplifier



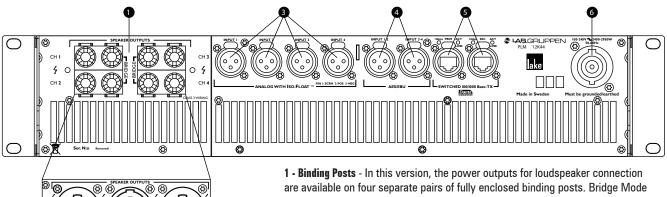
The CB-PLM+ is available with a choice of connectors for power outputs: binding posts or Neutrik speakON®. Both connection methods allow for Bridge Mode operation, which is activated from the Lake Controller software.

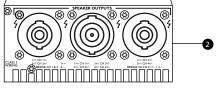


The front panel is the "local control center" of the CB-PLM20K44. An intuitive, menu driven interface allows quick access to key functions using the moisture resistant silicone touchpad.



Information is clearly displayed on the daylight-readable, 2.5" LCD panel. The softbutton keypad and precision rotary encoder provides control of processing and amplification functions with key lock available.





can be enabled via the Lake Controller software; please refer to the Lake Controller Operation Manual for further information.

2 - speakON Connectors - The power outputs are simultaneously available on a single 8-pole speakON connector, and on two 4-pole speakON connectors. The two 4-pole connectors carry the outputs of channels 1 & 2 and 3 & 4 respectively. Bridge Mode can be enabled via the Lake Controller software. Please refer to the Lake Controller Operation Manual for further information.

3 - Analog Inputs - Analog inputs are available on four standard XLR3F latching connectors. The inputs are electronically balanced and feature Lake Iso-Float circuitry. The impedance is 20 kohms, and the inputs can accept a maximum input level of +26 dBu.

4 - AES3 Inputs - Two latching XLR3F connectors are provided for AES3 digital audio signals (four audio channels). Input impedance is 110 ohms, please ensure that 110 ohm digital audio cables are used; standard XLR microphone cables are rarely suitable for reliable digital audio transmission.

5 - Primary Network Connector - The primary Neutrik RJ45 etherCON® connection provides integration into an Ethernet control network which may include other Lake Processors and the Lake Controller software. Network connection permits full control of all functions along with real-time metering from a remote position. This device supports the Dante audio networking protocol, which allows transmission of multichannel, highdefinition digital audio over the same Ethernet connection.

Use the primary connector when using a star network topology, consisting of individual Cat-5e connections between the devices and an Ethernet switch. Alternatively this connection can be use to daisy chain directly to another Lake Processor. The daisy chain topology should not be used with Dante.

6 - Secondary Connector - The secondary network connector can be used to daisy-chain multiple LM, PLM, PLM+ or D Series devices. Alternatively, a Dante dual-network topology can be created by connecting all secondary network connectors to a separate Ethernet switch, ensuring full redundancy in the event of a network component failure.